

# Chester A. Widom, FAIA State Architect





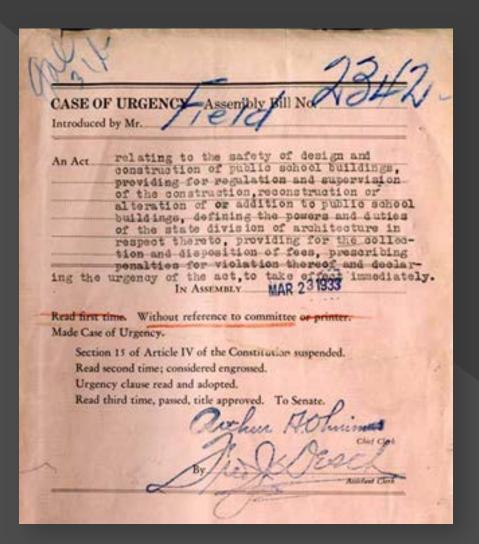
DSA: Serving California Since 1907



1906: San Francisco



1933: Long Beach




Field Act

## **DESIGN AND CONSTRUCTION OVERSIGHT:**

## STRUCTURAL, FIRE/LIFE SAFETY, ACCESS

- 72 Community College Districts
  - > 114 Campuses
  - > 191 Projects (2015-2016)
- 1,084 K-12 School Districts
  - > 9,292 Campuses
  - > 2,137 Projects (2015-2016)
- Essential Service Buildings
  - > 5 Projects (2015-2016)




Incremental projects not included

### **DESIGN OVERSIGHT:**

### ACCESS COMPLIANCE ONLY

- Courts
- UC Campuses
- CSU Campuses

219 Projects (2014-15)




### **ADDITIONAL RESPONSIBILITIES**

- Prop 39 Review
- Project Inspector Certification
- Testing Laboratory Certification
- DSA Academy
- Construction Change Documents
- CASp Certification
- CASp Outreach (SB 1186)

### **CODE DEVELOPMENT RESPONSIBILITIES**

- Triennial Publication
- Intervening Update
- Emergency Regulations
- Access\*
- Structural
- Mechanical
- Electrical
- Plumbing
- Landscape Irrigation
- CALGreen
  •



### **HEADQUARTERS OFFICE**

- Standards and Procedures
- Policy & Communication
  - > Client Relations
  - > Administration Relations
  - Legislative Relations
- Code Development
- Oversight Responsibilities
- Ad Hoc Task Forces
- Sustainability (MEPE)

### **REGIONAL OFFICES**

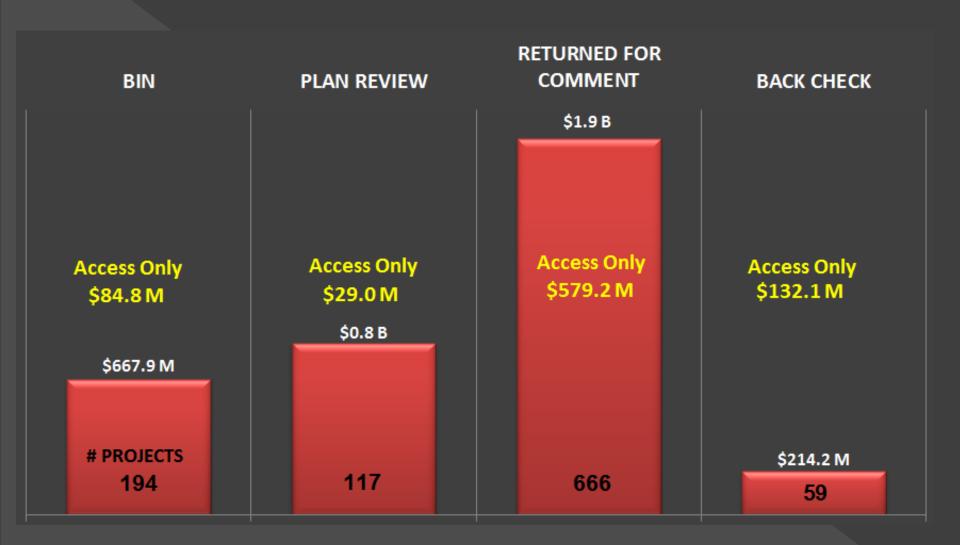


## Staff

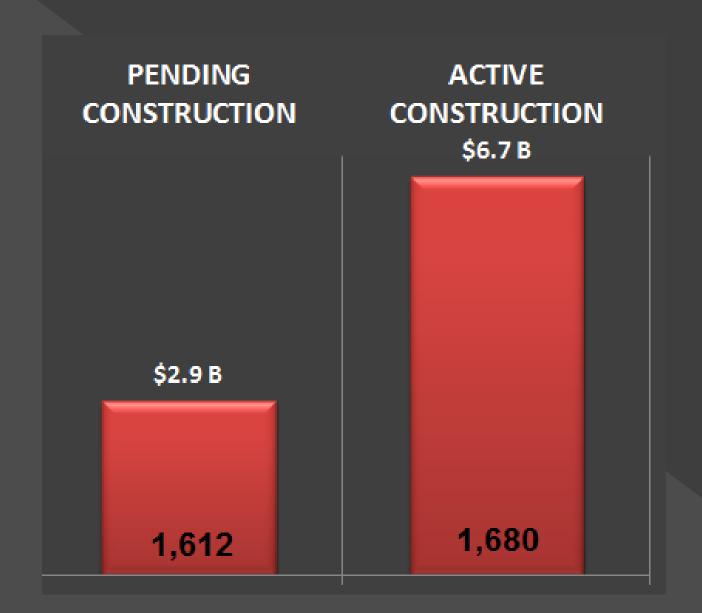
•	Headquarters:	54
•	Sacramento Regional Office:	51
•	Oakland Regional Office:	58
•	Los Angeles Regional Office:	72
•	San Diego Regional Office:	64

Total DSA Staff:

### PROJECTS IN PROGRESS AS OF April 30, 2017




## PROJECTS IN PROGRESS AS OF April 30, 2017




### **PERCEPTION OF DSA: 2011**

- Bureaucratic
- Long "Bin" time
- Loses documents
- Stumbling block to construction
- Slow
- Wasteful

# CHANGING CULTURE CHANGING PROCESSES



# **CHANGING CULTURE**



### STAKEHOLDER PERCEPTION


- Districts
- Program Managers
- Construction Managers
- Architects & Engineers
- Inspectors
- Contractors

State Government

### **LEADERSHIP & STAFFING**

- Leadership
  - > Headquarters
  - > Regional Offices
  - > Succession Plan
- Staff Development
  - > Collaboration
  - Change
- Communication
  - > Internal
  - > Stakeholders

# **CHANGING PROCESSES**



### COMMUNICATION

- Cloud Based Connectivity and Transparency
- Field Engineer Connectivity
- eTracker → iTracker
- Focused email system for stakeholders
- Weekly internal newsletter

### TRANSPARENCY

- DSAbox for Projects
  - > 13,193 Stakeholder Collaborators
- Certification Box
- Inspector Box
- Landscape Irrigation Box

### **CERTIFICATION**

- Certified Projects
- Projects under construction
- Projects occupied without certification:

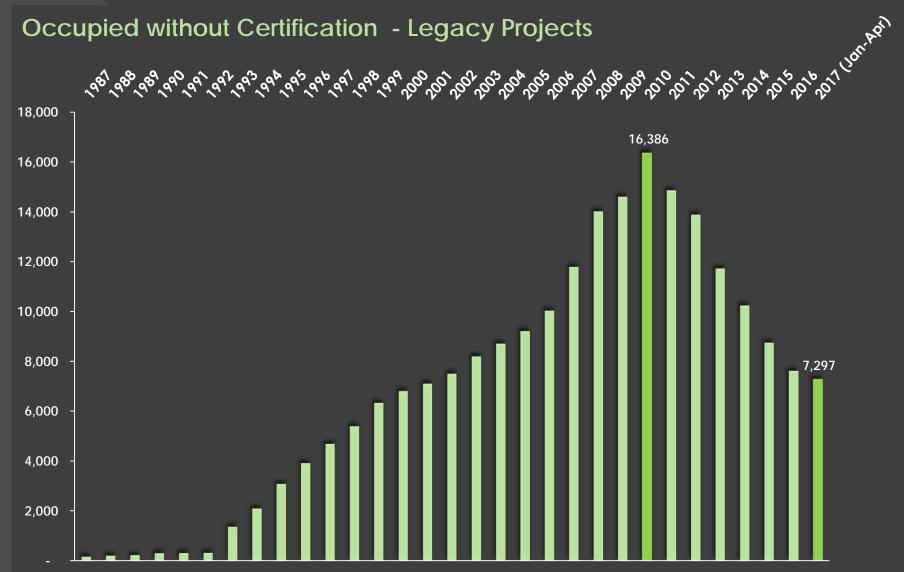
> Legacy 1983 - 2010

> Transition: 2011 – May 31, 2013

Inspection Card: June 1, 2013 - Present

### LEGACY PROJECTS OCCUPIED W/O CERTIFICATION

as of April 30, 2017



### **TRANSITION PROJECTS**

as of April 30, 2017

Total Transition Projects:	9,633
<ul><li>Total Certified: 92.8%</li></ul>	8,905
<ul> <li>Total Occupied w/out Certification</li> </ul>	695

Total In-process (in construction pending 301-N)

<sup>\*</sup> Base Transition project numbers change due to projects moving to Inspection Card projects

## **INSPECTION CARD PROJECTS**

as of April 30, 2017

Total Projects Occupied:	9,372
<ul><li>Total Certified: 93%</li></ul>	6,415
<ul> <li>Total Occupied w/out Certification</li> </ul>	519
Total In-process (in construction, pending 301-N)	2.438



# PROJECT SCHEDULES TIME IS MONEY

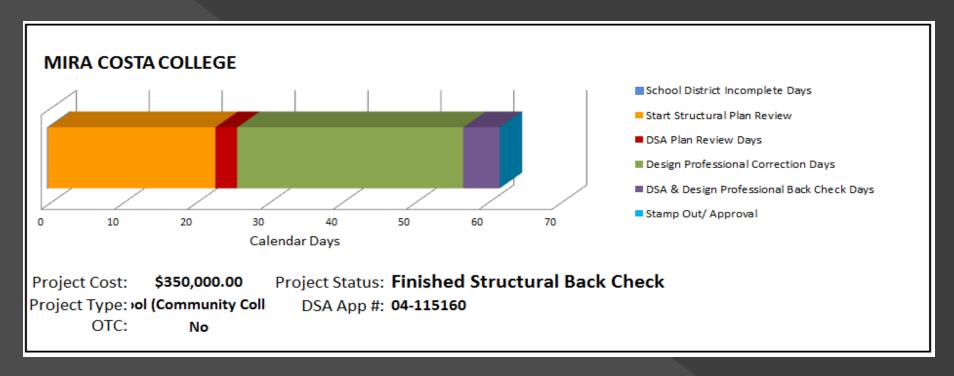
- Construction Funding
  - > State School Facilities Bonds
    - 2016 Bond (Prop 51): \$9B
  - > Local School Facilities Bonds
    - Prior Existing Bond Authority\* \$25.0B
    - Bonds Passed in 2014 2016 \$37.5B
  - > Total Bonds: \$71.5B
- Escalation @ 8%/year

<u>\$5.72B</u>

Stakeholder Schedule Misconception

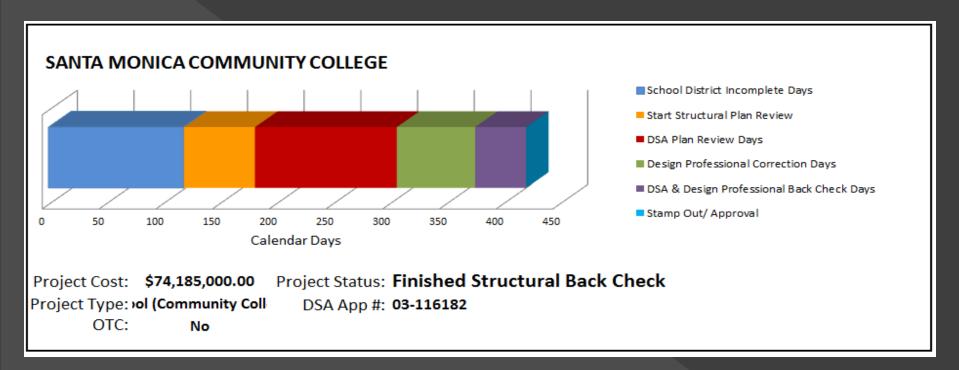
<sup>\*</sup> Estimate

# TYPICAL MONTHLY SCORECARD POSTED ON DSA WEBSITE



App#	Project	Application Received Date	Complete Submittal Date	School District	DSA Bin Time Days	Start Structural Plan Review	Finish Structural Plan Review/Return of Comments	DSA Plan Review Days	Start Structural Back Check	Design Professional Correction Days	Finish	Back Check	Stamp/	Stamp Out/ Approval
04-115160	MIRA COSTA COLLEGE	03/30/16	03/30/16	0	23	04/22/16	04/25/16	3	05/26/16	31	05/31/16	5	05/31/16	1

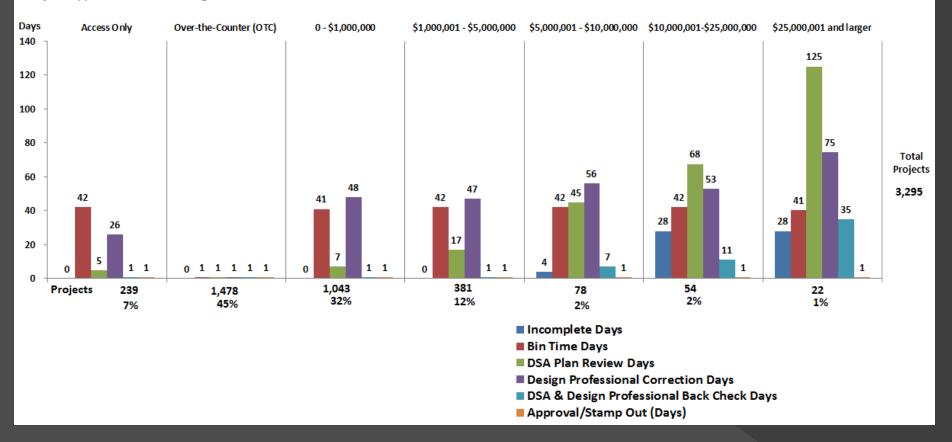
# TYPICAL MONTHLY SCORECARD POSTED ON DSA WEBSITE



Арр#	Project	Application	Complete Submittal Date	School District	DSA Bin Time Days	Start Structural Plan Review	Finish Structural Plan Review/Return of Comments	DSA Plan Review Days	Start Structural Back Check	Design Professional Correction Days	Finish Structural Back Check	Back Check	Stamn/	Stamp Out/ Approval
03-116182	SANTA MONICA COMMUNITY COLLEGE	03/05/15	07/02/15	119	63	09/03/15	01/06/16	125	03/15/16	69	04/29/16	45	04/29/16	1

#### **Statewide Median Processing Days**

Projects Approved 07/01/15 through 06/30/16



### TIME IS MONEY

- Eliminate Bin Time
- Develop Appointment System
- DSA Commitment
  - Scheduled Review Completion
- Design Professional/ Client Commitment
  - > Complete Submission

### **CHALLENGES**

#### Culture

- > Collaborative
- > Succession

#### Processes

- > Bin Time > Scheduled Appointment System
- > eTracker > iTracker
- > Electronic Plan Review
- Testing and Certification
- > Continuing Education
- > Design Build
- Sustainability

# 777 DESIGN ENERGY WATER 7 ARCHITECTS 7 SCHOOLS 7 INNOVATIONS



#DSA7x7x7 #DesignEnergyWater

# **DESIGN AWARD JURIES**





### **CHANGING THE CONVERSATION**

#### • IMPACT OF DESIGN

- > Education
- > Energy & Water Conservation

#### REACHING ZERO NET ENERGY

- > Is it possible?
- At what cost?

#### OCOST VS. INVESTMENT

- Some benefits are hard to calculate/quantify
- > Must protect investment



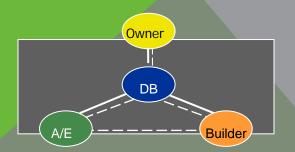


### WEB SITE: www.7x7x7DesignEnergyWater.com

- Video of Presentation at the Crest Theatre
- Final Reports
- Cost Estimates
- Sustainability Articles



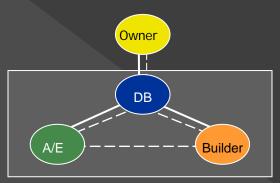
# DESIGN BUILD Public School and Community College Process





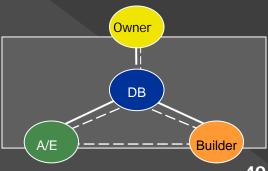
### **DSA's DESIGN BUILD HISTORY**

- Mixed Project Success
  - > Lack of Design Build Team's DSA Experience
    - Similar to Municipal Agencies
    - Solve the Details in the Field
    - Excessive CCDs
  - > DSA's Staff Skeptical of Delivery Method
- DSA Alternate Delivery Task Force
  - > Regulations
  - > Processes
- District Q.A. Programs



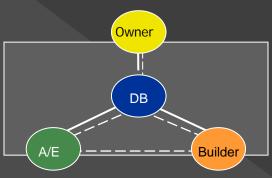
# SUCCESSFUL DESIGN BUILD/DSA COLLABORATION CRITERIA

- Mutual Trust and Respect
- Team Experience:
  - > Design Professionals
  - > Construction Leadership
  - > Major Sub-Contractors
  - > Project Inspector(s)
  - > DSA Plan Reviewers
  - > DSA Field Engineer
- Professional Responsibilities



# DSA's DESIGN BUILD CONCERNS & RECOMENDATIONS


- Builder's Influence:
  - > Architect
  - > Inspector
- Builder's Participation with DSA
- Major Sub-Contractor's Engaged Early
- No Differed Submissions
- Field Engineers Participation













# Partners in the Design and Construction of Great Schools